



We offer you two completely different door collections:
VILLADORA Retro and VILLADORA Modern
representing a broad outlook at the interior
philosophy. These are collections which create
an exceptional atmosphere and allow
to maintain a clear discipline of space.

Models in both collections both divide and connect the rooms while imparting a stylish and elegant character to them.

We are convinced that the inspiring VILLADORA designs will meet your expectations and stimulate your imagination in unexpected direction not discerned so far.



Retrocollection

VILLADORA Retro collection is an inspiring trip into the past from the cannons and designs of which we drew all what was timeless and classically elegant.

VILLADORA Retro collection ensures an extremely stunning and tasteful climate and makes a distinctive decorative element which imparts style and charm.

EMPIRE Model

Where uncompromising nature of quality and simple though exclusive design unite, a surprisingly gentle style appears. Its features have been inspiration for the EMPIRE model with natural oak veneer and noble form, which allows to create a refined space in harmony with individual taste.





CAPITAL Model

Functional and stylish. Always in the centre of attention regardless of the interior decoration. CAPITAL model is ideal for classic interiors. Elaborated finish, perfect workmanship and ideal proportions hide strength and beauty while exposing the most elegant features of the whole RETRO collection.



RESIDENCE Model

Some places require special and distinctive setting which highlights their prestige.

RESIDENCE doors - majestic but not overwhelming – impart a stylish, tasty and spectacular residence character to the house interior.





PALACE Model

The elegance of classic designs gives an effect of a timeless ideal of beauty.

PALACE Model ideally complements stylish interiors.

Its noble shape and sophisticated finish reflect an innovative vision combining tradition with modern design.



DELARTE Model

Symmetry and appeal of DELARTE doors are an ideal compromise between elegance and functionality.

Subtle decorations and glazings exude a discrete charm and contribute to an exceptionally light and aesthetic order.

A sentimental comeback of tradition in grand style.







ROCCO Model

Diversity allows the imagination to create the space with unlimited power.

ROCCO Model enlivens the interiors daringly and effectively. An elaborate composition, detail juggling and elegant ornaments give an interesting artistic visual effect.





RETRO door leaf

Rebated RETRO door leaves consist of a construction frame made of quality wood, plywood, chipboard and MDF panels completed with especially selected tempered matt pane.

Door leaves are fitted with the following types of locks:

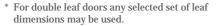
- four variants: for regular key, cylinder insert, bathroom lock, without the key option;
- two colours: golden shine and silver matt.

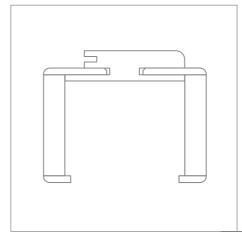
The colours of lock and lock strikes mach each other.

This door leaf is adapted for three hinges. The leaf part of hinge is provided with the door frame.

Leaf dimensions:

- single leaf: "60", "70", "80", "90", "100",
- double leaf: "120" "200"*.





RETRO Door Frame

Adjustable door frame available in eleven wall widths ranging from 75 mm to 300 mm.

The frame consists of jambs, adjustable 80 mm wide angles, necessary fittings and accessories.

The frame may be adjusted to the wall thickness, therefore it affects the assembly finish.

Reinforced hinge pockets guarantee construction stability even with very intensive use.

Available options:

- standard door frame version i.e. fitted with circumferential gasket, three 14 mm dia pintle hinges, lock strike;
- tunnel door frame version i.e. without rebate and gasket, hinges and lock strike;
- door frame for double-leaf doors

 devoid of lock strike,

 fitted with circumferential gasket, six 14 mm dia pintle hinges (three in each jamb) c/w drilled opening and plug for inactive leaf strike.

ACTIVE LEAF



lock strike

PASSIVE LEAF



upper lock strike

Double doors leaves

These doors consist of two leaves - an active one fitted with a lock, a passive leaf fitted with two lock bolts and lock strike and a door frame fit for two leaf doors.



Retro Veneer Colours

Retro door models are available in the following colours.









BURGUNDY OAK





Natural Oak Veneer

Retro door leaves are covered with natural oak veneer:

- panel "flower" type wood grain arranged vertically;
- frame striped wood-grain.

Leaf's and frame's surface is protected with a coat of priming varnish (semi-transparent or body colour - depending on the colour), hand rubbed verdigris (selected colours) and two coats of ecological water-based varnish hardened with the use of UV technology.





SMOOTH (NO DÉCOR)



PATTERN A



PATTERN B



Retro Panes

We offer three options of tempered matt panes (sand blasted) for retro collection.

Ventilation

Retro collection provides the following ventilation options:

- 1 row of ventilation sleeves (in the following colours: gloss golden, matt golden, old gold, gloss silver, matt silver); number of sleeves depends of the leaf's size;
- ventilation slot;
- undercut (the leaf shorter by 12 mm).

VENTILATION SLEEVES



VENTILATION SLOT




UNDERCUT



standard leaf - 8 mm



undercut – 20 mm (8 mm+ 12 mm)



Retro Module

The use of Retro Module allows to obtain a richer visual effect of doors in terms of style.

Each module consists of a crown (to be fitted over the header) and pilasters (ornamental strips attached with glue to the vertical angles of Retro door frame).

Handles

The visual composition of the doors and interior is complemented by Airtone handles in three colours: gloss golden, old gold and gloss silver.

AIRONE



gloss golden

AIRONE



old gold

AIRONE



gloss silver

STYLISH COVER



gloss golden

STYLISH COVER



old gold

SIMPLE COVER



gloss silver

Covers for hinges

Brass covers for hinges (extra charged option):

- two designs simple and stylish;
- in the following colours: gloss golden, old gold, gloss silver.



MODERN collection

VILLADORA modern – a result of passion and inspiration taken from modern and original forms of art – is a collection combining the elements of decoration and furnishings in terms of aesthetics and functionality.

Modern, simple but sophisticated design allows free creation of interiors according to individual tastes.

SAND Model

Both modern and traditional interiors require a particular ornament.

Through its simplicity the SAND model perfectly fits in each interior while a wide colour range of veneers allows arrangement of the space in an unlimited manner.





SPACE Model

An interior in which a spatial arrangement prevails enchants by the most natural simplicity.

Qualities of natural wood are perfectly displayed in SPACE model which arranges the interior and emphasizes its geometry and horizontal line layout.

> In the same way as the space inspires for unlimited research.





The aesthetic order created by classic natural veneers imparts a unique style which is reflected in LINE composition.

This is the beauty of simplicity which never goes out of fashion.






ETHNO Model

In search for beauty sources it is worth to take from traditional inspirations. The harmony of ETHNO model original shape and form creates a unique atmosphere of the interior.

The appeal of exotic attracts and enchants.







Classic elegance, line symmetry, use of the noblest materials give a stylish look.

You can really delight in the TEA doors noble composition.





SCALA Model

To achieve a scale effect there is no need for great undertakings. What counts is the idea of composition and proper selection of features.

Because of a wide range of colours of natural veneers SCALA doors impart a distinct character and style to the interior.





PANAMA Model

Objects created with passion and imagination allow to appreciate any aspect of beauty.

With natural colours and functional arrangements modern and temperamental forms arise such as PANAMA doors with which the beauty gets new look.






ISLA Model

What is at hand may be inspired by something distant. Travel into the unknown allows to look at the everyday life from a different perspective.

This is the way ISLA line was created – a remarkable clash of exotic and classic.

Because the whole world may inspire.






Balanced aesthetics of interior with fanciful accents gives a surprising furnishing effect.

KARO line combines natural materials and wide selection of designs and colours. Diversified but classic - like a pack of cards.






Modern Door Collection

A specific combination of exceptional exotic wood veneer and matt or colourless sturdy safe glass make the glazed doors equal with an elegant modern piece of furniture moulding the living space.

Additional light coming in through the pane gives a lucid and bright character to the flat. Glass and natural colour of veneers are a perfect composition for modern doors. Depending on the space, light or an interesting grain of veneer will prevail.














With any style the door will be a perfect element of interior furnishing. Each type of glazing may complement any model of full doors in a designed interior.


Modern Door Collection


















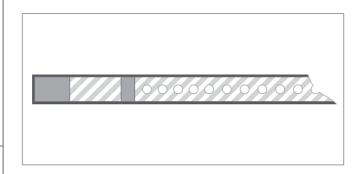
MODERN door leaf

MODERN door leaves construction consist of a door frame made of quality wood, plywood, perforated chipboard and clad with wood-like material on both sides.

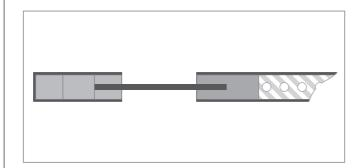
Leaf dimensions:

• single leaf: "60", "70", "80", "90", "100".

FLAT LEAF CONSTRUCTION



GLAZED LEAF CONSTRUCTION



MAGNETIC LOCK



MODERN door leaf

NO REBATES



HIDDEN HINGES



Magnetic locks fitted in the MODERN collection leaves significantly increase the product functionalities. Lock tong has an integral magnet which is attracted by the magnet fitted in the door frame lock strike; therefore the handle is pushed only to open the door. Very silent lock operation is another advantage.

> There are three types of magnetic locks available: for common key, lock cylinder, WC blockade, in two colours: gloss gold or gloss nickel. Lock colours fit the lock strikes.

MODERN collection leaves are made in non-rebate version to make the leaf surface flush with the frame. After assembly the gap between the leaf and frame is only 4 mm wide. Door leaves are universal - neither left nor right handed. Each door side is established with the door frame selection.

> In order to ensure stability and resistance of the construction the hidden hinges are provided with reinforcement underneath. The leaf part of hinge is provided with the door frame.

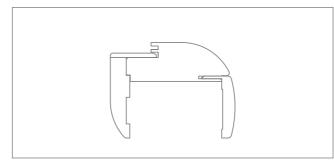
Oval door frame

Adjustable type frame with 64 mm and 96 mm wide trims consists of jambs, adjustable wide angles, necessary fittings and accessories.

The following versions are available:

- standard version for wall width ranging between 100 mm and 290 mm, and for a standard version with extension panel*
 - for wall width ranging between 290 and 390 mm fitted with circumferential gasket, magnetic lock catch and hidden hinges;
- tunnel type* for wall width ranging between 120 and 340 mm, with the use of adjustable panel; without rebate and gasket, lock and lock catch.

STANDARD



(100 mm - 290 mm)

STANDARD C/W ADJUSTABLE PANEL*



(290 mm - 340 mm)

TUNNEL TYPE*



(120 mm - 340 mm)

 st The product is not available in the standard offer – it must be selected individually (contract product).



Oval door frame

Hidden hinges are a modern solution used in non-rebated doors with high quality workmanship. They allow an adjustment in three planes.



Modern Veneer Colours

Models of door leaves and door frames presented in this catalogue are available with the specified veneer colours.



WENGE ZEBRANO





CHERRY







EBONY



ROSEWOOD



OAK



Models of door leaves and door frames presented in this catalogue are available with the specified veneer colours.





TEAK



AMERICAN WALNUT







Select natural veneer

With Select natural veneers we have achieved repeatability of veneer wood-grain and colour so awaited by many customers.

Coating of the veneers with the quality gloss varnish in spray-covering technology has given an exceptionally smooth door surface.





MILK PANE



Modern Panes

We offer the following panes for Modern collection doors:

- transparent, tempered, 8 mm;
 - milk, safe 4.4.1.



Ventilation


- colours: gloss golden, matt golden,
- ventilation undercut the leaf shorter












The following leaf ventilation options are available with Modern collection:

- 1 row of ventilation sleeves in the following gloss silver, matt silver; number of sleeves depends of the leaf size and glazing;
- by 12 mm.











S02



S03

TEA














undercut – 20 mm (8 mm + 12 mm)




Handles

One of two offered handle models may be selected depending on the interior style and individual preferences.

LOGO



LOGO



FLUO



FLUO



gloss silver

PORTA KMI POLAND Sp.z o.o., Szkolna Street 26, 84-239 Bolszewo, Poland Phone: +48 58 677 81 00, Fax: +48 58 677 81 99

Sample colours may slightly differ from the actual veneers because of printing technique. Any information provided in this catalogue is not a trade offer in the meaning of the Civil Code. Porta KMI Poland Sp. z o.o. reserves the right to change technical parameters, fittings, prices and product specifications without prior notification.

Pictures: Well Done www.welldone.pl

We wish to thank the following Companies for assistance in our photo session: Atelier Emerland, www.atelieremerald.com for lending of the antique furniture, Aladyn Co., www.aladyn.pl., for lending of lighting elements, Komfort Co., www.komfort.pl., for lending carpets, Domino Gallery, www.galeriadomino.pl., for lending interior furnishings.



